

22-23 Climate Survey for Students

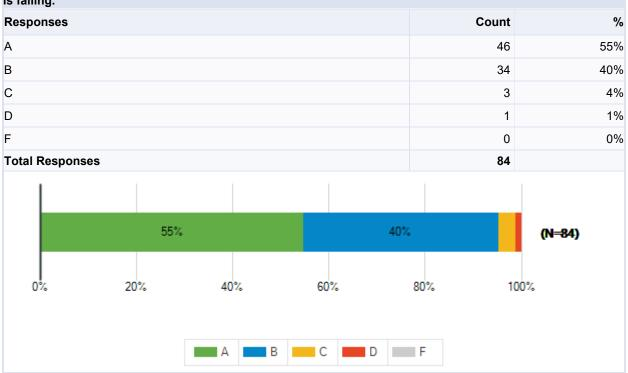
Survey Results

Dickinson Elementary

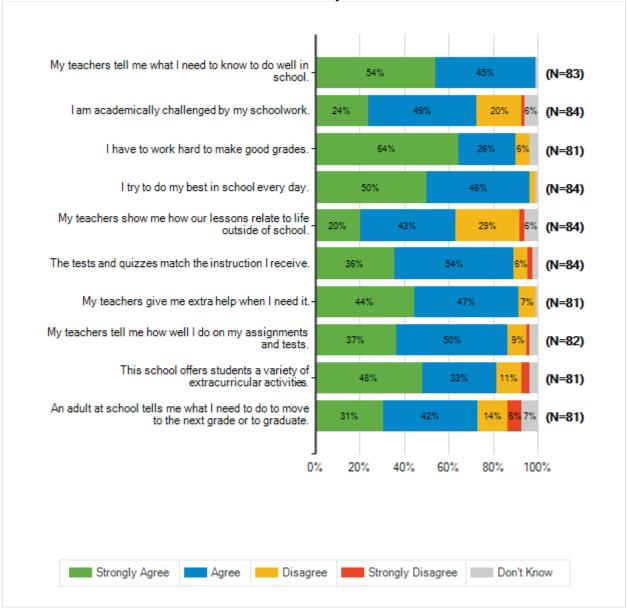
Lamar Consolidated ISD February 1 - March 21, 2023



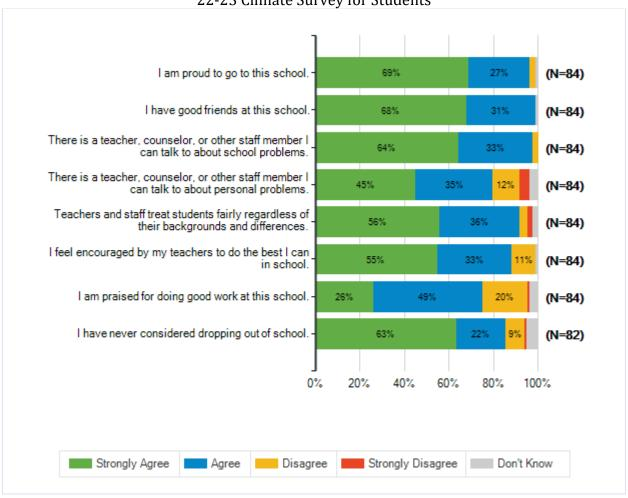
Students receive grades of A, B, C, D or F to report the quality of their work. What grade would you give the overall quality of the education at your school? On this scale, A represents outstanding, C is average and F is failing.



&r	nbsp						
Нс	ow strongly do you agree or d	lisagree wit	h each of th	e following sta	atements?		
		Strongly Agree	Agree	Disagree	Strongly Disagree	Don't Know	Total Responses
	My teachers tell me what I	45	37	0	0	1	
(a)	need to know to do well in school.	54%	45%	0%	0%	1%	83
	Laws and desirable about a second	20	41	17	1	5	
(b)	I am academically challenged by my schoolwork.	24%	49%	20%	1%	6%	84
		52	21	5	0	3	
(c)	I have to work hard to make good grades.	64%	26%	6%	0%	4%	81
	I tru to do mu host in school	42	39	2	0	1	
(d)	I try to do my best in school every day.	50%	46%	2%	0%	1%	84
	My teachers show me how	17	36	24	2	5	
(e)	our lessons relate to life outside of school.	20%	43%	29%	2%	6%	84
	The tests and quizzes match	30	45	5	2	2	
(f)	the instruction I receive.	36%	54%	6%	2%	2%	84
	My toochore give me cytro	36	38	6	0	1	
(g)	My teachers give me extra help when I need it.	44%	47%	7%	0%	1%	81
	My teachers tell me how well	30	41	7	1	3	
(h)	I do on my assignments and tests.	37%	50%	9%	1%	4%	82
	This school offers students a	39	27	9	3	3	
(i)	variety of extracurricular activities.	48%	33%	11%	4%	4%	81
	An adult at school tells me	25	34	11	5	6	
(j)	what I need to do to move to the next grade or to graduate.	31%	42%	14%	6%	7%	81



&r	ıbsp						
Но	ow strongly do you agree or d	lisagree wit	h each of th	e following sta	atements?		
		Strongly Agree	Agree	Disagree	Strongly Disagree	Don't Know	Total Responses
	I am proud to go to this	58	23	2	0	1	
(a)	school.	69%	27%	2%	0%	1%	84
	I have good friends at this	57	26	0	0	1	
(b)	school.	68%	31%	0%	0%	1%	84
	There is a teacher, counselor,	54	28	2	0	0	
(c)	or other staff member I can talk to about school problems.	64%	33%	2%	0%	0%	84
	There is a teacher, counselor, or other staff member I can	38	29	10	4	3	
(d)	talk to about personal problems.	45%	35%	12%	5%	4%	84
	Teachers and staff treat students fairly regardless of	47	30	3	2	2	
(e)	their backgrounds and differences.	56%	36%	4%	2%	2%	84
	I feel encouraged by my	46	28	9	0	1	
(f)	teachers to do the best I can in school.	55%	33%	11%	0%	1%	84
	Lam praised for doing good	22	41	17	1	3	
(g)	I am praised for doing good work at this school.	26%	49%	20%	1%	4%	84
	I have never considered	52	18	7	1	4	
(h)	dropping out of school.	63%	22%	9%	1%	5%	82

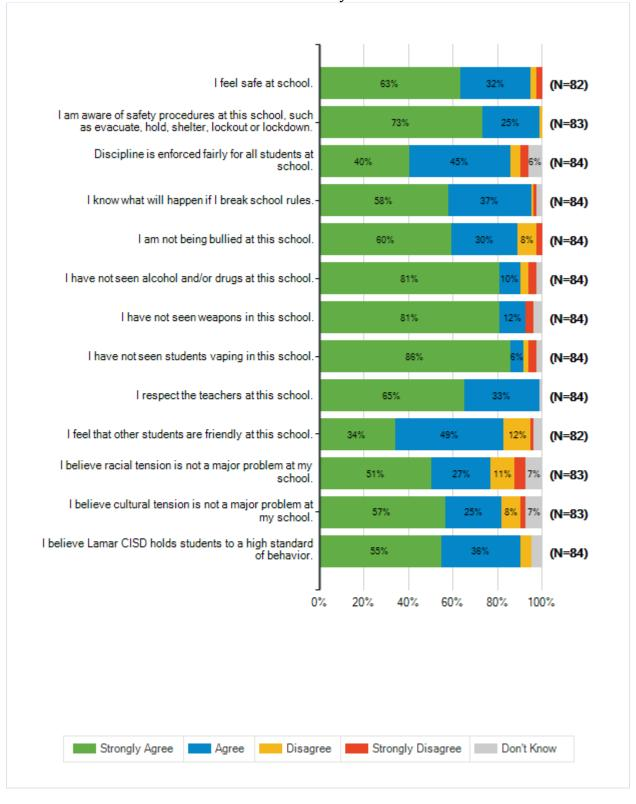


H٢	ow strongly do you agree or d	lisagree wit	h each of the	following st	atements?		
	ow shoright do you agree of d	Strongly Agree	Agree	Disagree	Strongly Disagree	Don't Know	Total Response
	I receive support that	28	43	8	0	5	
(a)	addresses my individual needs.	33%	51%	10%	0%	6%	84
	I receive the support I need to	41	32	6	3	2	
b)	prepare for the next grade level/life after high school.	49%	38%	7%	4%	2%	84
		37	38	7	0	2	
c)	My teacher(s) is/are available when needed.	44%	45%	8%	0%	2%	84
		24	35	18	5	2	
d)	I adapt to changes easily.	29%	42%	21%	6%	2%	84
		15	39	13	8	7	
e)	I handle frustrations well.	18%	48%	16%	10%	9%	82
	I can complete all my	26	39	11	5	2	
f)	assignments in a timely manner.	31%	47%	13%	6%	2%	83
	I receive support that addres			33%	51%	10% 6% (N=84)
	I receive the support I ne grade le	ed to prepare evel/life after l		49%	389	7%	N=84)
	My teacher(s) is/are	e available wl	nen needed	44%	45%	8%	N=84)
	I	adapt to char	nges easily	29%	42%	21% 6% (N=84)
		l handle frusti	rations well	18%	48%	16% 10% 9% (N=82)
	I can complete all my assignr	ments in a tim	ely manner	31%	47%	13% 6%	N=83)
			0%	20% 4	40% 6 0%	80% 100%	
			3.0				
	Strongly Agree	Agree	Disagree	e Strong	gly Disagree	Don't Knov	,

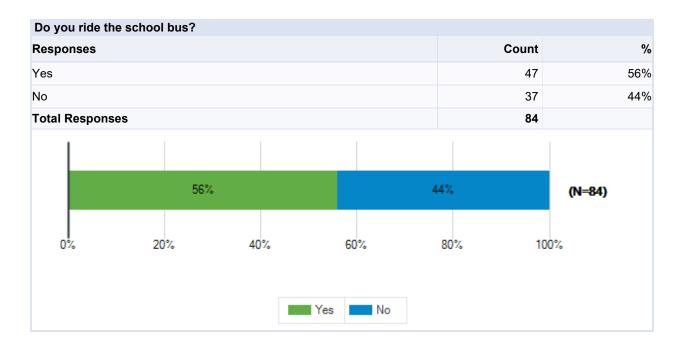
&r	nbsp						
Нс	ow strongly do you agree or d	lisagree with	each of the	following sta	tements?		
		Strongly Agree	Agree	Disagree	Strongly Disagree	Don't Know	Total Responses
	A principal, teacher, guidance counselor, or college &	0	0	0	0	0	
(a)	career facilitator has given me advice on how to apply for scholarships.	0%	0%	0%	0%	0%	0
	A principal, teacher, guidance counselor, or college & career facilitator has given	0	0	0	0	0	
(b)		0%	0%	0%	0%	0%	0
	A principal, teacher, guidance counselor, or college &	0	0	0	0	0	
(c)	career facilitator has explored post-high school career and education paths with me.	0%	0%	0%	0%	0%	0
	TI	here were n	o response	es to this qu	estion.		

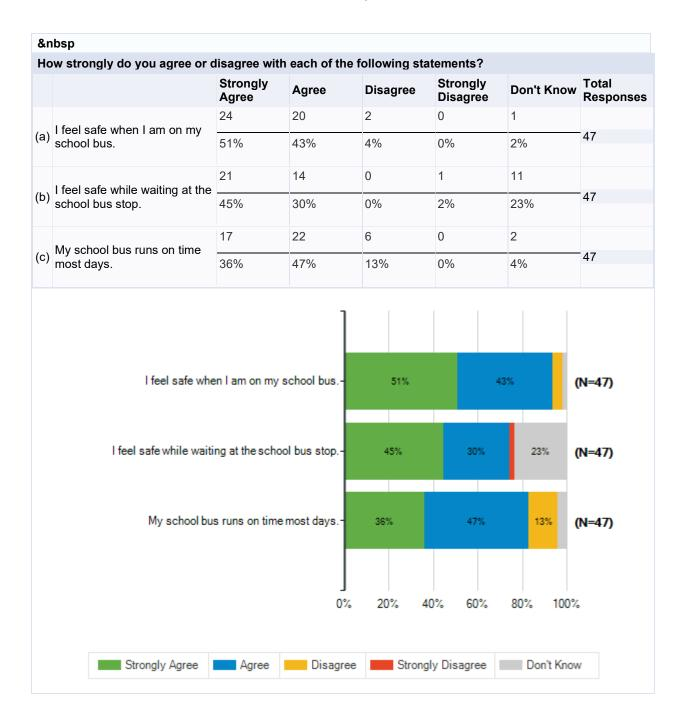
	w strongly do you agree or d	lisagree wit	th each of the	e following sta	atements?		
		Strongly Agree	Agree	Disagree	Strongly Disagree	Don't Know	Total Responses
		64	16	2	1	1	
a)	My parents/guardians ask me about my day at school.	76%	19%	2%	1%	1%	84
	My parents/guardians	27	37	17	1	2	
)	participate in school activities with me.	32%	44%	20%	1%	2%	84
	My parents/guardians	46	26	3	0	9	
	communicate with my teachers about how I am doing in school.	55%	31%	4%	0%	11%	84
	My paranta/guardiana ar	58	23	1	1	1	
d)	other family members help me with my homework if I ask.	69%	27%	1%	1%	1%	84
	My parents/guardians ask me	e about my d	av at school	7(6%	19%	(N=84)
	My parents/guardians ask my	e about my d	av at school -	7.	ew.	19%	(NI-94)
	My parents/guardians ask me			7(6%	19%	(N=84)
	My parents/guardians ask me My parents/guardians parti			32%	6% 44%		(N=84) (N=84)
	My parents/guardians parti	cipate in scho	ool activities with me.		44%	20%	
	My parents/guardians partion My parents/guardians commabout l	cipate in scho nunicate with how I am doin	ool activities with me. my teachers ng in school.	32%	44%	20%	(N=84)
	My parents/guardians partion My parents/guardians commabout l	cipate in scho nunicate with how I am doin	ool activities with me. my teachers ng in school.	32% 55%	44%	20%	(N=84) (N=84)
	My parents/guardians partion My parents/guardians commabout l	cipate in scho nunicate with how I am doin	ool activities with me. my teachers ng in school.	32% 55% 69%	44%	20%	(N=84) (N=84) (N=84)

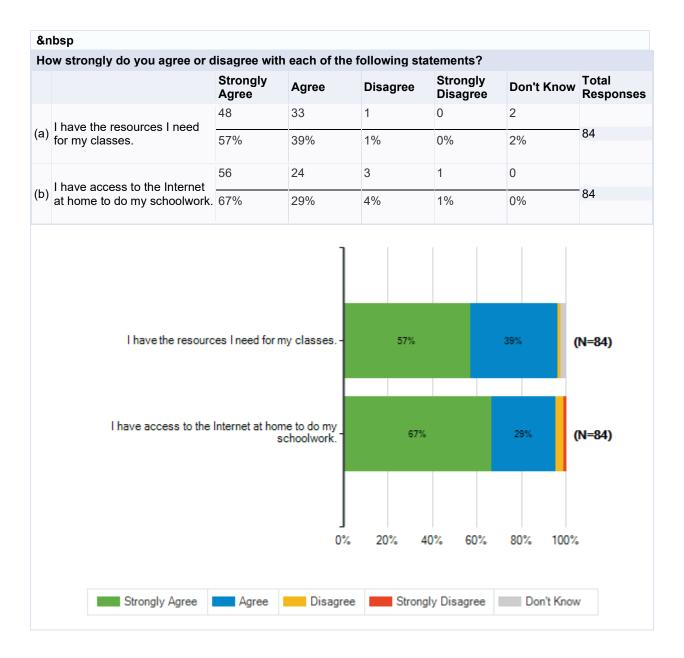
	bsp w strongly do you agree or d	isagree witl	h each of th	e following sta	atements?		
	on ongry no you agree or a	Strongly Agree	Agree	Disagree	Strongly Disagree	Don't Know	Total Response
		52	26	2	2	0	-
(a)	I feel safe at school.	63%	32%	2%	2%	0%	82
	I am aware of safety procedures at this school,	61	21	1	0	0	
b)	such as evacuate, hold, shelter, lockout or lockdown.	73%	25%	1%	0%	0%	83
	D I	34	38	4	3	5	
(c)	Discipline is enforced fairly for all students at school.	40%	45%	5%	4%	6%	84
	Lknow what will be proprie	49	31	1	1	2	
d)	I know what will happen if I break school rules.	58%	37%	1%	1%	2%	84
	I am not being bullied at this	50	25	7	2	0	
e)	school.	60%	30%	8%	2%	0%	84
	I have not seen alcohol	68	8	3	3	2	
(f)	and/or drugs at this school.	81%	10%	4%	4%	2%	84
	I have not seen weapons in	68	10	0	3	3	
g)	this school.	81%	12%	0%	4%	4%	84
	I have not seen students	72	5	2	3	2	
h)	vaping in this school.	86%	6%	2%	4%	2%	84
	I respect the teachers at this	55	28	0	0	1	
(i)	school.	65%	33%	0%	0%	1%	84
	I feel that other students are	28	40	10	1	3	
(j)	friendly at this school.	34%	49%	12%	1%	4%	82
	I believe racial tension is not	42	22	9	4	6	
k)	a major problem at my school.	51%	27%	11%	5%	7%	83
	I believe cultural tension is	47	21	7	2	6	
(1)	not a major problem at my school.	57%	25%	8%	2%	7%	83
	I believe Lamar CISD holds	46	30	4	0	4	
m)	students to a high standard of behavior.	55%	36%	5%	0%	5%	84

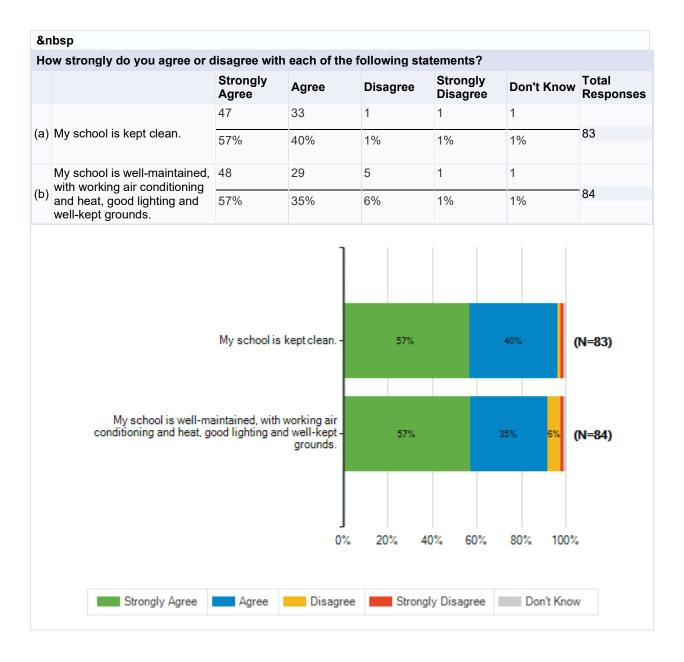


	ıllying						
		Strongly Agree	Agree	Disagree	Strongly Disagree	Don't Know	Total Responses
	If I tell a teacher or other adult	51	27	0	1	4	
(a)	that someone is bullying me, that person will do something to help.	61%	33%	0%	1%	5%	83
	Students here make it clear	42	26	7	2	6	
(b)	that bullying is not tolerated.	51%	31%	8%	2%	7%	83
	T	67	16	0	0	0	
(c)	Teachers here make it clear that bullying is not tolerated.	81%	19%	0%	0%	0%	83
	If I tell a teacher or ot bullying me, that person v	her adult that will do somet	someone is hing to help.	61%		33%	N=83)
	If the III and III and						
	bullying me, that person v	will do somet	hing to help. T	61%		33%	N=83)
	If I tell a teacher or oth bullying me, that person we students here make it	will do somet	hing to help. T	61% 51%	31%		N=83) N=83)
	bullying me, that person v	will do somet	illying is not tolerated.	51%		8% 7% (N=83)
	bullying me, that person v Students here make it	will do somet	hing to help. This is not tolerated.	51%	31%	8% 7% (•
	bullying me, that person v Students here make it	will do somet	illying is not tolerated.	51%		8% 7% (N=83)
	bullying me, that person v Students here make it	will do somet	allying is not tolerated.	51%	81%	8% 7% (N=83) N=83)
	bullying me, that person v Students here make it	will do somet	illying is not tolerated.	51%		8% 7% (N=83) N=83)



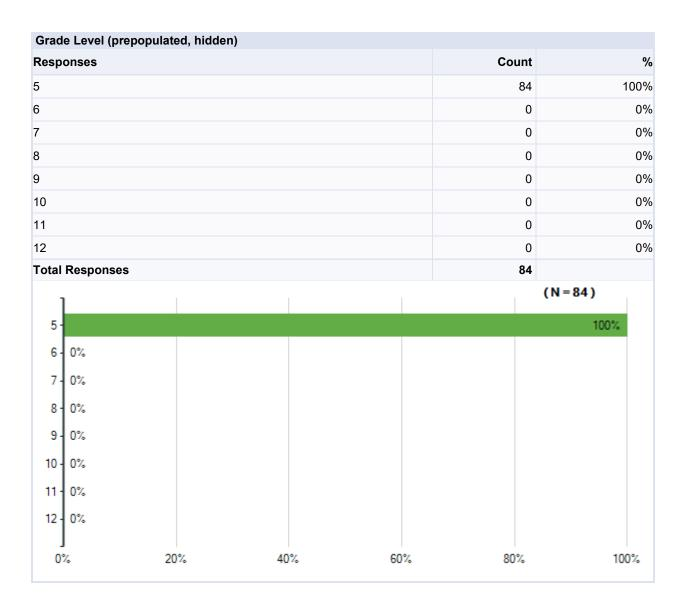


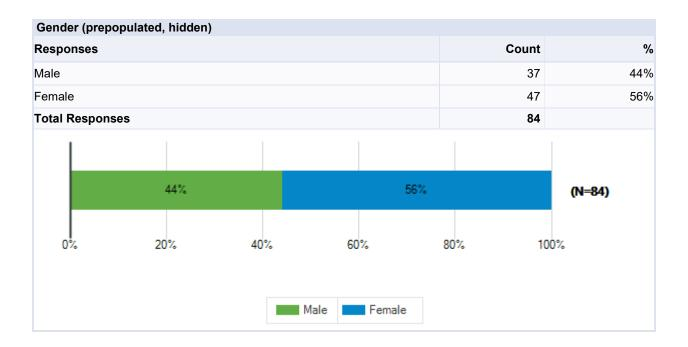


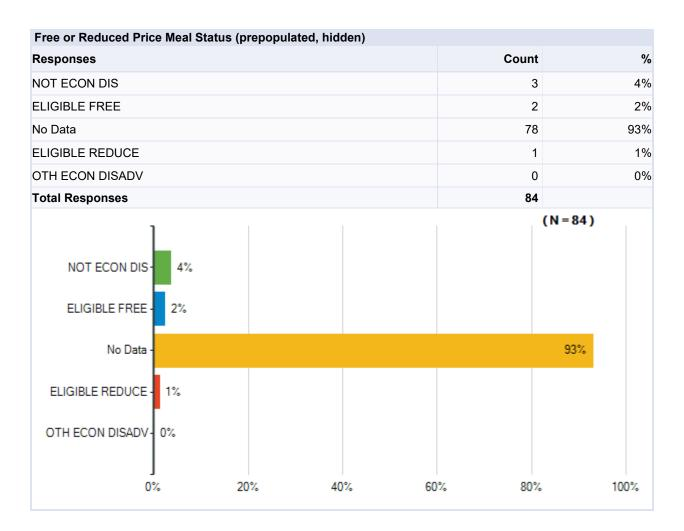


Overall Perceptions of Equity Thinking about Lamar CISD, how strongly do you agree or disagree with each of the following statements? **Strongly** Strongly **Total** Agree Disagree **Don't Know** Agree Disagree Responses 22 2 47 12 1 All students have equitable (a) access and opportunity to 84 56% 2% 14% 26% 1% succeed. 24 17 1 41 1 The district distributes (b) resources equitably to all 84 29% 20% 1% 1% 49% schools in the district. The campus equitably 41 20 2 2 19 represents students and (c) families of diverse 84 49% 24% 2% 2% 23% backgrounds. 26 24 0 8 26 (d) Curriculum materials are culturally diverse. 84 31% 29% 0% 10% 31% All students have equitable access and opportunity to 56% 14% 26% (N=84)succeed. The district distributes resources equitably to all 29% 49% (N=84)schools in the district. The campus equitably represents students and families 49% 23% (N=84)of diverse backgrounds. Curriculum materials are culturally diverse. -31% 31% (N=84)0% 20% 40% 60% 80% 100% Strongly Agree Disagree Strongly Disagree Don't Know Agree

Culture and Climate Thinking about your school, how strongly do you agree or disagree with each of the following statements? Strongly Strongly Agree Disagree **Don't Know** Agree Disagree Responses 64 15 0 3 1 School leaders and staff at (a) my school are welcoming to 83 0% 77% 18% 1% 4% families of all cultures. 2 7 School leaders and staff at 15 0 60 my school are welcoming to 84 families of all economic 71% 18% 0% 2% 8% backgrounds. School leaders and staff at 66 15 0 2 1 my school are welcoming to (c) families of all 84 79% 18% 0% 2% 1% races/ethnicities. 67 12 1 3 1 School leaders and staff at (d) my school are welcoming to 84 80% 14% 1% 1% 4% families of all religions. School leaders and staff at 54 13 2 1 14 (e) my school are welcoming to families who speak 84 64% 15% 2% 1% 17% languages other than English. School leaders and staff at my school are welcoming to 77% (N=83) families of all cultures. School leaders and staff at my school are welcoming to 71% families of all economic backgrounds. School leaders and staff at my school are welcoming to 79% families of all races/ethnicities. School leaders and staff at my school are welcoming to 80% (N=84) families of all religions. School leaders and staff at my school are welcoming to 64% (N=84)families who speak languages other than English. 0% 20% 40% 60% 80% 100% Strongly Agree Agree Disagree Strongly Disagree



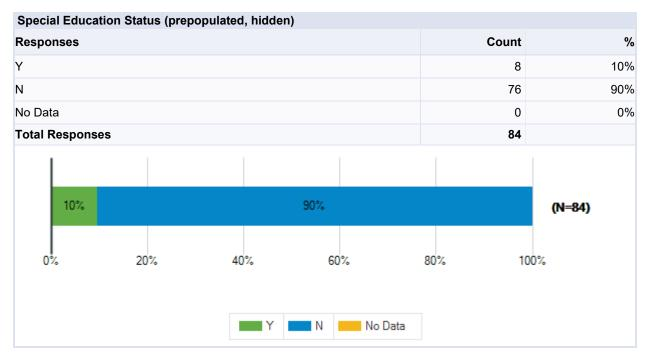


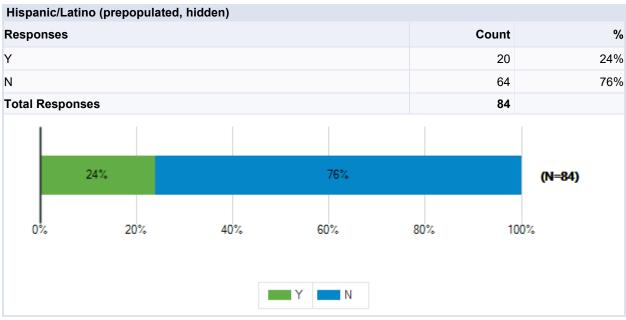


Language Spoken at Home(prepopulated, hidden) Responses	Count	%
-		
AFRIKAANS	0	0%
AKAN	0	0%
ALBANIAN, TOSK	0	0%
AMHARIC	0	0%
ARABIC	0	0%
BALINESE	0	0%
BENGALI	0	0%
BOSNIAN	0	0%
BURMESE	0	0%
CAMBODIAN	0	0%
CANTONESE	1	1%
CEBUANO	0	0%
CHAOCHOW/TEOCHIU	0	0%
CHINESE	0	0%
CROATIAN	0	0%
CROW	0	0%
CZECH	0	0%
EFIK	0	0%
ENGLISH	70	83%
ESKIMO	0	0%
ESTONIAN	0	0%
ETHIOPIC	0	0%
EWE	1	1%
FARSI	1	1%
FINNISH	0	0%
FRENCH	0	0%
FUKIEN/HOKKIEN	0	0%
GERMAN	0	0%
GUJARATI	0	0%
HAINANESE	0	0%
HAITIAN-CREOLE	0	0%
HAKKA	0	0%
HAUSA	0	0%
HEBREW	0	0%
HINDI	0	0%
HUNGARIAN	0	0%
IBO/IGBO	0	0%
ILONGGO	0	0%

22 25 diffiate but vey for betweenes		
INDONESIAN	1	1%
ITALIAN	0	0%
JAPANESE	0	0%
KACHE	0	0%
KONKANI	0	0%
KOREAN	0	0%
KRIO	0	0%
KURDISH	0	0%
LAOTIAN	0	0%
LINGALA	0	0%
LITHUANIAN	0	0%
LUGANDA	0	0%
MALAY	0	0%
MALAYALAM	0	0%
MANDARIN	1	1%
MANDE	0	0%
MARATHI	0	0%
NATIVE AMERICAN LANGUAGES	0	0%
NEPALI	0	0%
NORWEGIAN	0	0%
No Data	0	0%
ORIYA	0	0%
OTHER LANGUAGES	0	0%
PANJABI	0	0%
PASHTO	0	0%
PILIPINO	0	0%
POLISH	0	0%
PORTUGUESE	0	0%
RUSSIAN	0	0%
SAMOAN	0	0%
SERBIAN	0	0%
SHANGHAI	0	0%
SHONA	0	0%
SIKKIMESE	0	0%
SINDHI	0	0%
SINHALESE	0	0%
SOMALI	0	0%
SOTHO	0	0%
SPANISH	4	5%
SWAHILI	0	0%
SWEDISH	0	0%

TAIWANESE/FORMOSAN/MIN NAN	0	0%
TAMIL	0	0%
TELUGU	0	0%
THAI	0	0%
TIBETAN	0	0%
TIGRINYA	0	0%
TIWA	0	0%
TURKISH	2	2%
UKRAINIAN	0	0%
URDU	1	1%
VIETNAMESE	2	2%
YORUBA	0	0%
Total Responses	84	





White Asian American Indian or Alaskan Native Black or African American Native Hawaiian or Other Pacific Islander Total Responses White Asian 17%		9 719 179 09 129 09
Asian American Indian or Alaskan Native Black or African American Native Hawaiian or Other Pacific Islander Total Responses	14 0 10 0 84	179 09 129 09
American Indian or Alaskan Native Black or African American Native Hawaiian or Other Pacific Islander Total Responses White	0 10 0 84	09 129 09
Black or African American Native Hawaiian or Other Pacific Islander Total Responses White	10 0 84	129 09
Native Hawaiian or Other Pacific Islander Total Responses White	0 84	09
Total Responses White	84	
White -	(N = 84)
		N = 84)
American Indian or Alaskan Native - 0% Black or African American - 12% Native Hawaiian or Other Pacific Islander - 0%	71%	

